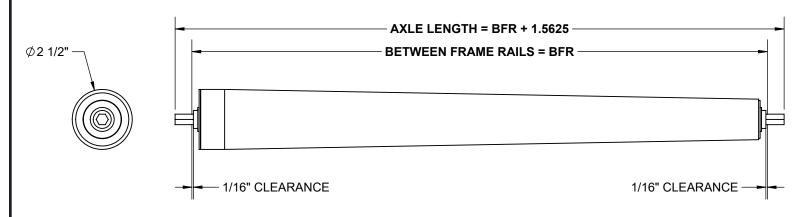
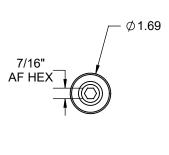
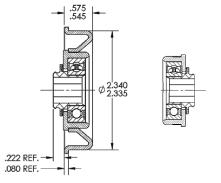
SPECIFICATIONS			
BETWEEN FRAME RAILS	15",18", 21", 24", 27",36"		
ROLL CONSTRUCTION	ROUND TUBE, 1.69" TO 2 1/2" DIAMETER, 16 GAUGE		
BEARING TYPE	PRECISION, PLAIN STEEL HOUSING, GREASED, 7/16" HEX		
AXLE RETENTION	STANDARD - SPRING LOADED ONE SIDE. OPTIONAL: COTTER PIN, FIXED BOLT, LOOSE BOLT OR FIXED AXLE		
ROLLER SURFACE	STANDARD GALVANIZED STEEL		





BEARING 1&2 CROSS SECTION DETAILED VIEW

RM-CB14-2C & RM-CB14-2
LUBRICATION TYPE: GREASE
LOAD RATING: 450 lbs.
TEMP. RATING: -4F to 180F
NOISE LEVEL: QUIET
STATIC DISCHARGE: YES, INJECTION MOLDED HEX INSERT
PROTECTION: FRONT - RUBBER SEAL, POLYMER SHIELD
REAR- RUBBER SEAL



STANDARD ROLLER CAPACITY CHART		
BFR [IN]	LOAD CAPACITY [LBS.]	
15	155	
18	128	
21	108	
24	94	
27	83	
36	62	

Model: T16925P, 1.69" to 2 1/2" Dia. - 16 Ga. Tapered Roller

